BY THE NUMBERS



DEMOGRAPHICS



Population

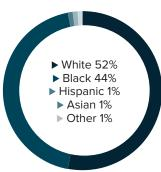
15,428



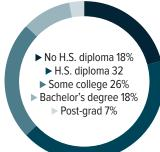
Number of households

3,869

Racial distribution



Education level



ECONOMY



Median household income

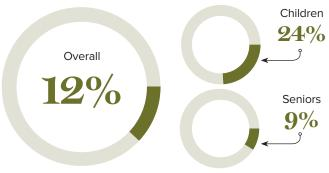
\$59,637



Median value of owner-occupied housing

\$229,500

Poverty rates



HIGHER EDUCATION



Number of students receiving TOPS

175

TOPS breakdown

Opportunity

62

Tech

12

Honors

52

Performance

49

Number of students receiving GO Grants °

52

SCHOOL BOARD ASSOCIATIONS:

WEST FELICIANA PARISH SCHOOLS

FAMILY ECONOMIC SECURITY



WORKING FAMILY TAX CREDITS



Housholds receiving EITC*

910



State EITC impact

\$126,950



Tax filers receiving EITC

20%



Average state EITC

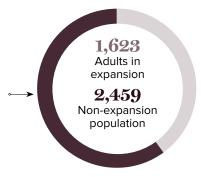
\$140

*The Earned Income Tax Credit (EITC) is a benefit for working people with low to moderate income. To qualify, you must meet certain requirements and file a tax return, even if you do not owe any tax or are not required to file.

MEDICAID

Total individuals receiving Medicaid

4,078



CASH ASSISTANCE

FITAP

KCSP

Households

5

2

Average amount per recipient

\$82

\$222

Total monthly distribution

\$1,143

\$666

*The Family Independence Temporary Assistance Program (FITAP) provides cash assistance to very low-income families with children who meet specific criteria.

FOOD ASSISTANCE



SNAP recipients*

1,510



SNAP retailers

6



Households receiving SNAP

7,18



Monthly benefits redeemed at district retailers





Total monthly benefits

\$322,632

*The Supplemental Nutrition Assistance Program (SNAP, also called Food Stamps) provides food assistance benefits to people and families with low incomes.

^{*}The Kinship Care Subsidy Program (KCSP) provides cash assistance to qualifying relatives who are caring for one or more children in the absence of the children's parents.