BY THE NUMBERS



DEMOGRAPHICS



Population

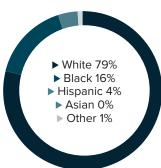
11,041



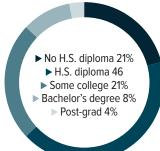
Number of households

4,084

Racial distribution



Education level



ECONOMY



Median household income

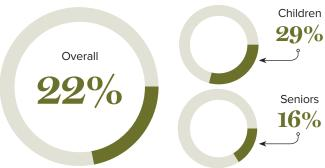
\$38,500



Median value of owner-occupied housing

\$90,300

Poverty rates



HIGHER EDUCATION



Number of students receiving TOPS

105

TOPS breakdown

Opportunity

43

Tech

1

Honors

20

Performance

41

Number of students receiving GO Grants °

40

SCHOOL BOARD ASSOCIATIONS:

WEST CARROLL PARISH SCHOOL BOARD

FAMILY ECONOMIC SECURITY



WORKING FAMILY TAX CREDITS



Housholds receiving EITC*

1,150



State EITC impact

\$163,250



Tax filers receiving EITC

28%



Average state EITC

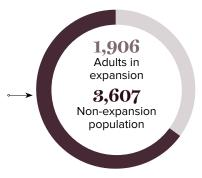
\$142

*The Earned Income Tax Credit (EITC) is a benefit for working people with low to moderate income. To qualify, you must meet certain requirements and file a tax return, even if you do not owe any tax or are not required to file.

MEDICAID

Total individuals receiving Medicaid

5,504



CASH ASSISTANCE

FITAP

KCSP

Households

4

Average amount per recipient

\$84

\$222

Total monthly distribution

\$1,402

\$1,998

 ${}^*\text{The Family Independence Temporary Assistance Program (FITAP) provides cash assistance to very low-income families with children who meet specific criteria.}$

*The Kinship Care Subsidy Program (KCSP) provides cash assistance to qualifying relatives who are caring for one or more children in the absence of the children's parents.

FOOD ASSISTANCE



SNAP recipients*

2,435



SNAP retailers

12



Households receiving SNAP

1,209



Monthly benefits redeemed at district retailers





Total monthly benefits

\$525,173

 ${\rm ^*The\ Supplemental\ Nutrition\ Assistance\ Program\ (SNAP,\ also\ called\ Food\ Stamps)}\ provides\ food\ assistance\ benefits\ to\ people\ and\ families\ with\ low\ incomes.}$