# BY THE NUMBERS



### **DEMOGRAPHICS**



**Population** 

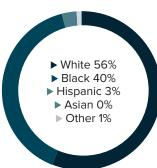
26,101



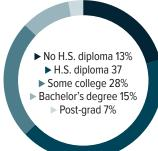
**Number of households** 

9,643

#### **Racial distribution**



#### **Education level**



### **ECONOMY**



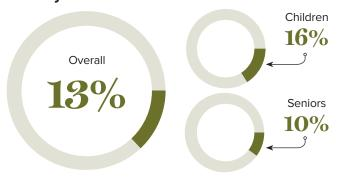
Median household income

\$65,385



Median value of owner-occupied housing

#### **Poverty rates**



### **HIGHER EDUCATION**



Number of students receiving TOPS

177

#### **TOPS** breakdown

Opportunity

81

Tech

12

Honors

46

Performance

38

Number of students receiving GO Grants °

66

#### **SCHOOL BOARD ASSOCIATIONS:**

WEST BATON ROUGE PARISH SCHOOLS

## FAMILY ECONOMIC SECURITY



### **WORKING FAMILY TAX CREDITS**



Housholds receiving EITC\*

2,670



State EITC impact

\$381,000



Tax filers receiving EITC

23%



Average state EITC

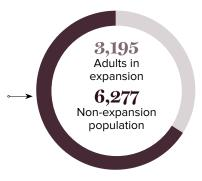
\$143

\*The Earned Income Tax Credit (EITC) is a benefit for working people with low to moderate income. To qualify, you must meet certain requirements and file a tax return, even if you do not owe any tax or are not required to file.

### **MEDICAID**

Total individuals receiving Medicaid

9,457



### CASH ASSISTANCE

FITAP

KCSP

Households

10

5

Average amount per recipient

\$79

**\$212** 

Total monthly distribution

\$2,301

\$1,961

 ${}^*\text{The Family Independence Temporary Assistance Program (FITAP) provides cash assistance to very low-income families with children who meet specific criteria.}$ 

\*The Kinship Care Subsidy Program (KCSP) provides cash assistance to qualifying relatives who are caring for one or more children in the absence of the children's parents.

### **FOOD ASSISTANCE**



**SNAP** recipients\*

4,717



Households receiving SNAP

2,297



**Total monthly benefits** 

\$1,015,434



SNAP retailers

27



Monthly benefits redeemed at district retailers

\$833,176

\*The Supplemental Nutrition Assistance Program (SNAP, also called Food Stamps) provides food assistance benefits to people and families with low incomes.