BY THE NUMBERS



DEMOGRAPHICS



Population

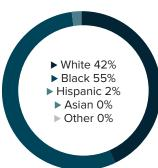
4,561



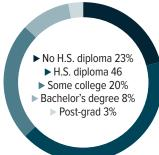
Number of households

1,792

Racial distribution



Education level



ECONOMY



Median household income

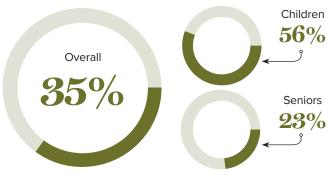
\$27,500



Median value of owner-occupied housing

\$66,400

Poverty rates



HIGHER EDUCATION



Number of students receiving TOPS

17

TOPS breakdown

Opportunity 10 Tech 1
Honors 3 Performance 3

Number of students receiving GO Grants °

11

SCHOOL BOARD ASSOCIATIONS:

TENSAS PARISH SCHOOL BOARD

FAMILY ECONOMIC SECURITY



WORKING FAMILY TAX CREDITS



Housholds receiving EITC*

610



State EITC impact

\$96,000



Tax filers receiving EITC

38%



Average state EITC

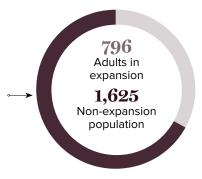
\$157

*The Earned Income Tax Credit (EITC) is a benefit for working people with low to moderate income. To qualify, you must meet certain requirements and file a tax return, even if you do not owe any tax or are not required to file.

MEDICAID

Total individuals receiving Medicaid

2,413



CASH ASSISTANCE

FITAP

KCSP

Households

2

1

Average amount per recipient

\$57

\$222

Total monthly distribution

\$372

\$500

*The Family Independence Temporary Assistance Program (FITAP) provides cash assistance to very low-income families with children who meet specific criteria.

FOOD ASSISTANCE



SNAP recipients*

1,343



SNAP retailers

6



Households receiving SNAP

731



Monthly benefits redeemed at district retailers





Total monthly benefits

\$296,088

*The Supplemental Nutrition Assistance Program (SNAP, also called Food Stamps) provides food assistance benefits to people and families with low incomes.

^{*}The Kinship Care Subsidy Program (KCSP) provides cash assistance to qualifying relatives who are caring for one or more children in the absence of the children's parents.