BY THE NUMBERS



DEMOGRAPHICS



Population

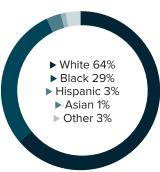
53,732



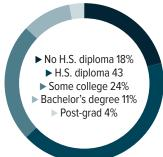
Number of households

19,749

Racial distribution



Education level



ECONOMY



Median household income

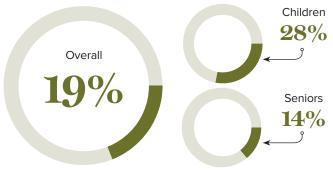
\$48,656



Median value of owner-occupied housing

\$124,900

Poverty rates



HIGHER EDUCATION



Number of students receiving TOPS

17

TOPS breakdown

Opportunity 10 Tech 1
Honors 3 Performance 3

Honors 3 Performance

Number of students receiving GO Grants °

132

SCHOOL BOARD ASSOCIATIONS:

ST. MARTIN PARISH SCHOOL DISTRICT

FAMILY ECONOMIC SECURITY



WORKING FAMILY TAX CREDITS



Housholds receiving EITC*

6,570



State EITC impact

\$955,450



Tax filers receiving EITC

29%



Average state EITC

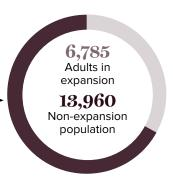
\$145

*The Earned Income Tax Credit (EITC) is a benefit for working people with low to moderate income. To qualify, you must meet certain requirements and file a tax return, even if you do not owe any tax or are not required to file.

MEDICAID

Total individuals receiving Medicaid

20,705



CASH ASSISTANCE

FITAP

KCSP

Households

17

18

Average amount per recipient

\$73

\$231

Total monthly distribution

\$3,243

\$7,100

*The Family Independence Temporary Assistance Program (FITAP) provides cash assistance to very low-income families with children who meet specific criteria.

*The Kinship Care Subsidy Program (KCSP) provides cash assistance to qualifying relatives who are caring for one or more children in the absence of the children's parents.

FOOD ASSISTANCE



SNAP recipients*

11,048



Households receiving SNAP

5,698



Total monthly benefits

\$2,560,078



SNAP retailers

54



Monthly benefits redeemed at district retailers

\$2,032,117

*The Supplemental Nutrition Assistance Program (SNAP, also called Food Stamps) provides food assistance benefits to people and families with low incomes.