# BY THE NUMBERS



### **DEMOGRAPHICS**



**Population** 

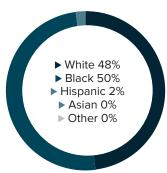
21,308



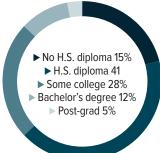
**Number of households** 

7,719

#### **Racial distribution**



#### **Education level**



### **ECONOMY**



Median household income

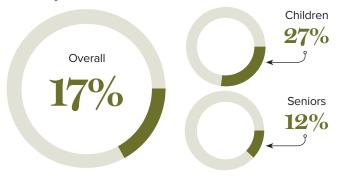
\$51,603



Median value of owner-occupied housing

\$158,500

#### **Poverty rates**



### **HIGHER EDUCATION**



Number of students receiving TOPS

**226** 

#### **TOPS** breakdown

Opportunity

91

Tech

12

Honors

58

Performance

65

Number of students receiving GO Grants °

99

#### **SCHOOL BOARD ASSOCIATIONS:**

ST. JAMES PARISH SCHOOLS

## FAMILY ECONOMIC SECURITY



### **WORKING FAMILY TAX CREDITS**



Housholds receiving EITC\*

2,500



State EITC impact

\$385,750



Tax filers receiving EITC

**26%** 



Average state EITC

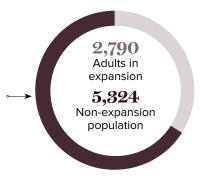
**\$154** 

\*The Earned Income Tax Credit (EITC) is a benefit for working people with low to moderate income. To qualify, you must meet certain requirements and file a tax return, even if you do not owe any tax or are not required to file.

### **MEDICAID**

Total individuals receiving Medicaid

8,093



### CASH ASSISTANCE

FITAP

KCSP

Households

7

6

Average amount per recipient

\$72

**\$222** 

Total monthly distribution

\$1,245

\$2,442

\*The Family Independence Temporary Assistance Program (FITAP) provides cash assistance to very low-income families with children who meet specific criteria.

\*The Kinship Care Subsidy Program (KCSP) provides cash assistance to qualifying relatives who are caring for one or more children in the absence of the children's parents.

### **FOOD ASSISTANCE**



**SNAP** recipients\*

4,259



Households receiving SNAP

1,991



**Total monthly benefits** 

\$880,401



**SNAP** retailers

**20** 



Monthly benefits redeemed at district retailers

\$579,599

\*The Supplemental Nutrition Assistance Program (SNAP, also called Food Stamps) provides food assistance benefits to people and families with low incomes.