# BY THE NUMBERS



## **DEMOGRAPHICS**



**Population** 

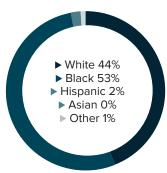
10,297



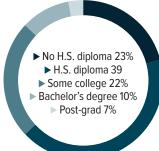
**Number of households** 

3,857

#### **Racial distribution**



#### **Education level**



# **ECONOMY**



Median household income

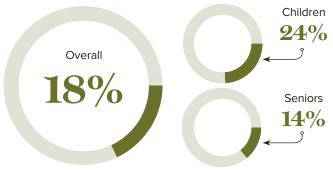
\$43,886



Median value of owner-occupied housing

\$100,100

#### **Poverty rates**



# **HIGHER EDUCATION**



Number of students receiving TOPS

18

#### **TOPS** breakdown

Opportunity

**17** 

Tech

1

Honors

Performance

Number of students receiving GO Grants °

19

#### **SCHOOL BOARD ASSOCIATIONS:**

ST. HELENA PARISH SCHOOL DISTRICT

# FAMILY ECONOMIC SECURITY



## **WORKING FAMILY TAX CREDITS**



Housholds receiving EITC\*

1,920



State EITC impact

\$311,300



Tax filers receiving EITC

37%



Average state EITC

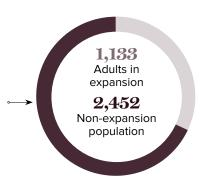
**\$162** 

\*The Earned Income Tax Credit (EITC) is a benefit for working people with low to moderate income. To qualify, you must meet certain requirements and file a tax return, even if you do not owe any tax or are not required to file.

# **MEDICAID**

Total individuals receiving Medicaid

3,582



## CASH ASSISTANCE

FITAP

KCSP

Households

6

3

Average amount per recipient

\$77

\$234

Total monthly distribution

\$1,363

\$1,110

\*The Family Independence Temporary Assistance Program (FITAP) provides cash assistance to very low-income families with children who meet specific criteria.

# **FOOD ASSISTANCE**



**SNAP** recipients\*

2,036



SNAP retailers

9



Households receiving SNAP

1,753



Monthly benefits redeemed at district retailers





**Total monthly benefits** 

\$764,714

\*The Supplemental Nutrition Assistance Program (SNAP, also called Food Stamps) provides food assistance benefits to people and families with low incomes.

<sup>\*</sup>The Kinship Care Subsidy Program (KCSP) provides cash assistance to qualifying relatives who are caring for one or more children in the absence of the children's parents.