# BY THE NUMBERS



### **DEMOGRAPHICS**



**Population** 

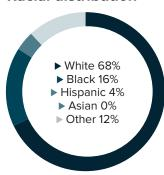
23,991



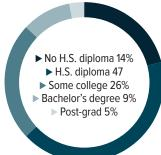
**Number of households** 

9,158

#### **Racial distribution**



#### **Education level**



### **ECONOMY**



Median household income

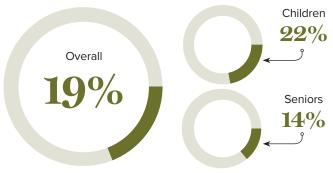
\$40,336



Median value of owner-occupied housing

\$94,300

#### **Poverty rates**



### **HIGHER EDUCATION**



Number of students receiving TOPS

254

#### **TOPS** breakdown

Opportunity

102

Tech

35

Honors

32

Performance

85

Number of students receiving GO Grants °

86

#### **SCHOOL BOARD ASSOCIATIONS:**

SABINE PARISH SCHOOL DISTRICT

## FAMILY ECONOMIC SECURITY



### **WORKING FAMILY TAX CREDITS**



Housholds receiving EITC\*

2,240



State EITC impact

\$302,450



Tax filers receiving EITC

**26%** 



Average state EITC

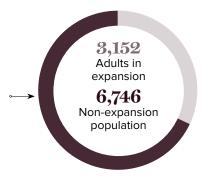
**\$135** 

\*The Earned Income Tax Credit (EITC) is a benefit for working people with low to moderate income. To qualify, you must meet certain requirements and file a tax return, even if you do not owe any tax or are not required to file.

### **MEDICAID**

Total individuals receiving Medicaid

9,889



### CASH ASSISTANCE

FITAP

KCSP

Households

9

13

Average amount per recipient

\$78

\$220

Total monthly distribution

\$1,801

\$6,601

\*The Family Independence Temporary Assistance Program (FITAP) provides cash assistance to very low-income families with children who meet specific criteria.

\*The Kinship Care Subsidy Program (KCSP) provides cash assistance to qualifying relatives who are caring for one or more children in the absence of the children's parents.

### **FOOD ASSISTANCE**



**SNAP** recipients\*

5,138



**SNAP** retailers

19



Households receiving SNAP

2,404



Monthly benefits redeemed at district retailers





Total monthly benefits

\$1,235,397

\*The Supplemental Nutrition Assistance Program (SNAP, also called Food Stamps) provides food assistance benefits to people and families with low incomes.