BY THE NUMBERS



DEMOGRAPHICS



Population

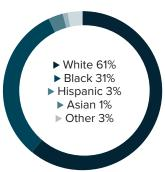
129,648



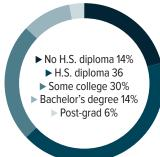
Number of households

48,975

Racial distribution



Education level



ECONOMY



Median household income

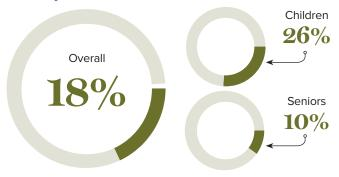
\$50,490



Median value of owner-occupied housing

\$147,200

Poverty rates



HIGHER EDUCATION



Number of students receiving TOPS

1826

TOPS breakdown

Opportunity

731

Tech

70

Honors

472

Performance

553

Number of students receiving GO Grants °

796

SCHOOL BOARD ASSOCIATIONS:

RAPIDES PARISH SCHOOL BOARD

FAMILY ECONOMIC SECURITY



WORKING FAMILY TAX CREDITS



Housholds receiving EITC*

14,890



State EITC impact

\$2,083,550



Tax filers receiving EITC

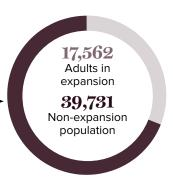


Average state EITC

*The Earned Income Tax Credit (EITC) is a benefit for working people with low to moderate income. To qualify, you must meet certain requirements and file a tax return, even if you do not owe any tax or are not required to file.

MEDICAID

Total individuals receiving Medicaid



CASH ASSISTANCE

FITAP

KCSP

Households

86

61

Average amount per recipient

Total monthly distribution

\$16,936 \$26,912

 * The Family Independence Temporary Assistance Program (FITAP) provides cash assistance to very low-income families with children who meet specific criteria.

*The Kinship Care Subsidy Program (KCSP) provides cash assistance to qualifying relatives who are caring for one or more children in the absence of the children's parents.

FOOD ASSISTANCE



SNAP recipients*



SNAP retailers



Households receiving SNAP

14,165



Monthly benefits redeemed at district retailers

\$6,620,358



Total monthly benefits

\$6,157,004

*The Supplemental Nutrition Assistance Program (SNAP, also called Food Stamps) provides food assistance benefits to people and families with low incomes