BY THE NUMBERS



DEMOGRAPHICS



Population

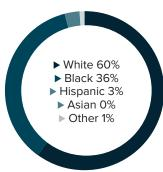
22,016



Number of households

8,960

Racial distribution



Education level



ECONOMY



Median household income

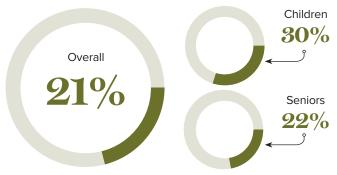
\$41,480



Median value of owner-occupied housing

\$142,600

Poverty rates



HIGHER EDUCATION



Number of students receiving TOPS

251

TOPS breakdown

Opportunity

135

Tech

19

Honors

28

Performance

69

Number of students receiving GO Grants °

70

SCHOOL BOARD ASSOCIATIONS:

POINTE COUPEE PARISH SCHOOL BOARD

FAMILY ECONOMIC SECURITY



WORKING FAMILY TAX CREDITS



Housholds receiving EITC*

2,400



State EITC impact

\$348,350



Tax filers receiving EITC

25%



Average state EITC

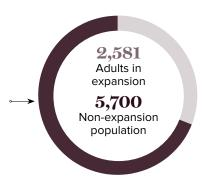
\$145

*The Earned Income Tax Credit (EITC) is a benefit for working people with low to moderate income. To qualify, you must meet certain requirements and file a tax return, even if you do not owe any tax or are not required to file.

MEDICAID

Total individuals receiving Medicaid

8,264



CASH ASSISTANCE

FITAP

KCSP

Households

8

9

Average amount per recipient

\$83

\$221

Total monthly distribution

\$1,518

\$3,376

*The Family Independence Temporary Assistance Program (FITAP) provides cash assistance to very low-income families with children who meet specific criteria.

*The Kinship Care Subsidy Program (KCSP) provides cash assistance to qualifying relatives who are caring for one or more children in the absence of the children's parents.

FOOD ASSISTANCE



SNAP recipients*

4,180



SNAP retailers

28



Households receiving SNAP

2,204



Monthly benefits redeemed at district retailers





Total monthly benefits

\$948,960

 ${\rm ^*The\ Supplemental\ Nutrition\ Assistance\ Program\ (SNAP,\ also\ called\ Food\ Stamps)}\ provides\ food\ assistance\ benefits\ to\ people\ and\ families\ with\ low\ incomes.}$