BY THE NUMBERS



DEMOGRAPHICS



Population

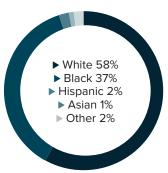
153,279



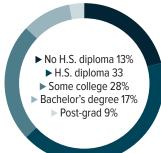
Number of households

57,835

Racial distribution



Education level



ECONOMY



Median household income

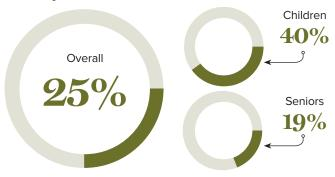
\$41,137



Median value of owner-occupied housing

\$149,700

Poverty rates



HIGHER EDUCATION



Number of students receiving TOPS

2198

TOPS breakdown

Opportunity

927

Tech

82

Honors

517

Performance

672

Number of students receiving GO Grants °

977

SCHOOL BOARD ASSOCIATIONS:

OUACHITA PARISH SCHOOLS, MONROE CITY SCHOOLS

FAMILY ECONOMIC SECURITY



WORKING FAMILY TAX CREDITS



Housholds receiving EITC*

19,810



State EITC impact

\$2,984,850



Tax filers receiving EITC

31%



Average state EITC

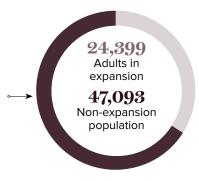
\$151

*The Earned Income Tax Credit (EITC) is a benefit for working people with low to moderate income. To qualify, you must meet certain requirements and file a tax return, even if you do not owe any tax or are not required to file.

MEDICAID

Total individuals receiving Medicaid

71,397



CASH ASSISTANCE

FITAP

KCSP

Households

127

66

Average amount per recipient

\$82

\$223

Total monthly distribution

\$26,425

\$31,356

*The Family Independence Temporary Assistance Program (FITAP) provides cash assistance to very low-income families with children who meet specific criteria.

*The Kinship Care Subsidy Program (KCSP) provides cash assistance to qualifying relatives who are caring for one or more children in the absence of the children's parents.

FOOD ASSISTANCE



SNAP recipients*

38,018



Households receiving SNAP

18,848



Total monthly benefits

\$8,290,685



SNAP retailers

146



Monthly benefits redeemed at district retailers

\$8,366,077

*The Supplemental Nutrition Assistance Program (SNAP, also called Food Stamps) provides food assistance benefits to people and families with low incomes.