BY THE NUMBERS



DEMOGRAPHICS



Population

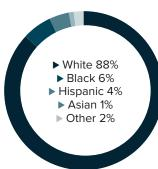
140,789



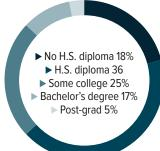
Number of households

47,014

Racial distribution



Education level



ECONOMY



Median household income

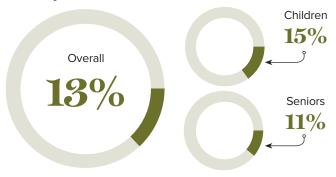
\$62,187



Median value of owner-occupied housing

\$180,900

Poverty rates



HIGHER EDUCATION



Number of students receiving TOPS

2022

TOPS breakdown

Opportunity

895

Tech

89

Honors

468

Performance

570

Number of students receiving GO Grants °

458

SCHOOL BOARD ASSOCIATIONS:

LIVINGSTON PARISH PUBLIC SCHOOLS

FAMILY ECONOMIC SECURITY



WORKING FAMILY TAX CREDITS



Housholds receiving EITC*

11,310



State EITC impact

\$1,481,250



Tax filers receiving EITC

20%



Average state EITC

\$131

*The Earned Income Tax Credit (EITC) is a benefit for working people with low to moderate income. To qualify, you must meet certain requirements and file a tax return, even if you do not owe any tax or are not required to file.

MEDICAID

Total individuals receiving Medicaid

46,805

15,636
Adults in expansion
91,220
Non-expansion population

CASH ASSISTANCE

FITAP

KCSP

Households

34

43

Average amount per recipient

\$87

\$222

Total monthly distribution

\$6,539

\$15,830

 ${}^*\text{The Family Independence Temporary Assistance Program (FITAP) provides cash assistance to very low-income families with children who meet specific criteria.}$

*The Kinship Care Subsidy Program (KCSP) provides cash assistance to qualifying relatives who are caring for one or more children in the absence of the children's parents.

FOOD ASSISTANCE



SNAP recipients*

20,351



SNAP retailers

107



Households receiving SNAP

9,846



Monthly benefits redeemed at district retailers





Total monthly benefits

\$4,525,456

 ${\rm ^*The\ Supplemental\ Nutrition\ Assistance\ Program\ (SNAP,\ also\ called\ Food\ Stamps)}\ provides\ food\ assistance\ benefits\ to\ people\ and\ families\ with\ low\ incomes.}$