# BY THE NUMBERS



### **DEMOGRAPHICS**



**Population** 

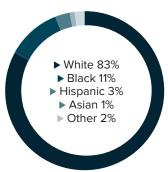
14,936



**Number of households** 

4,814

**Racial distribution** 



**Education level** 



### **ECONOMY**



Median household income

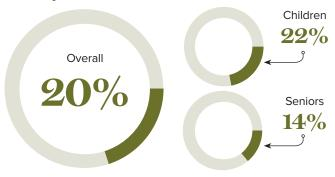
\$42,104



Median value of owner-occupied housing

\$93,000

### **Poverty rates**



## **HIGHER EDUCATION**



Number of students receiving TOPS

165

**TOPS** breakdown

Opportunity

**74** 

Tech

15

Honors

22

Performance

**54** 

Number of students receiving GO Grants °

43

#### **SCHOOL BOARD ASSOCIATIONS:**

LASALLE PARISH SCHOOLS

# FAMILY ECONOMIC SECURITY



### WORKING FAMILY TAX CREDITS



Housholds receiving EITC\*

1,190



State EITC impact

\$158,000



Tax filers receiving EITC

23%



Average state EITC

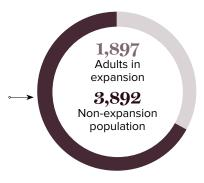
\$133

\*The Earned Income Tax Credit (EITC) is a benefit for working people with low to moderate income. To qualify, you must meet certain requirements and file a tax return, even if you do not owe any tax or are not required to file.

### **MEDICAID**

Total individuals receiving Medicaid

5,785



### CASH ASSISTANCE

FITAP

KCSP

Households

7

3

Average amount per recipient

\$80

**\$206** 

Total monthly distribution

\$1,571

\$774

\*The Family Independence Temporary Assistance Program (FITAP) provides cash assistance to very low-income families with children who meet specific criteria.

\*The Kinship Care Subsidy Program (KCSP) provides cash assistance to qualifying relatives who are caring for one or more children in the absence of the children's parents.

### **FOOD ASSISTANCE**



**SNAP** recipients\*

2,520



**SNAP** retailers

14



Households receiving SNAP

1,154



Monthly benefits redeemed at district retailers





**Total monthly benefits** 

\$533,954

\*The Supplemental Nutrition Assistance Program (SNAP, also called Food Stamps) provides food assistance benefits to people and families with low incomes.