BY THE NUMBERS



DEMOGRAPHICS



Population

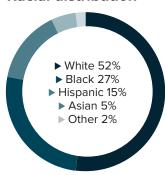
432,493



Number of households

171,991

Racial distribution



Education level



ECONOMY



Median household income

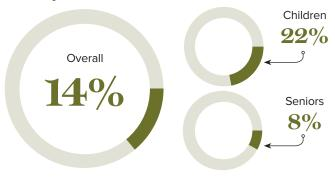
\$56,069



Median value of owner-occupied housing

\$200,200

Poverty rates



HIGHER EDUCATION



Number of students receiving TOPS

3057

TOPS breakdown

Opportunity

1410

Tech

125

Honors

789

Performance

733

Number of students receiving GO Grants °

1980

SCHOOL BOARD ASSOCIATIONS:

JEFFERSON PARISH PUBLIC SCHOOL SYSTEM

FAMILY ECONOMIC SECURITY



WORKING FAMILY TAX CREDITS



Housholds receiving EITC*

48,030



State EITC impact

\$6,605,600



Tax filers receiving EITC

24%



Average state EITC

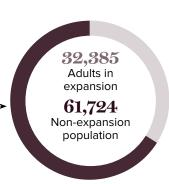
\$138

*The Earned Income Tax Credit (EITC) is a benefit for working people with low to moderate income. To qualify, you must meet certain requirements and file a tax return, even if you do not owe any tax or are not required to file.

MEDICAID

Total individuals receiving Medicaid

93,995



CASH ASSISTANCE

FITAP

KCSP

Households

126

7]

Average amount per recipient

\$84

\$221

Total monthly distribution

\$24,921

\$24,413

*The Family Independence Temporary Assistance Program (FITAP) provides cash assistance to very low-income families with children who meet specific criteria.

*The Kinship Care Subsidy Program (KCSP) provides cash assistance to qualifying relatives who are caring for one or more children in the absence of the children's parents.

FOOD ASSISTANCE



SNAP recipients*

76,409



Households receiving SNAP

38,608



Total monthly benefits

\$16,566,527



SNAP retailers

343



Monthly benefits redeemed at district retailers

\$19,668,448

*The Supplemental Nutrition Assistance Program (SNAP, also called Food Stamps) provides food assistance benefits to people and families with low incomes.