BY THE NUMBERS



DEMOGRAPHICS



Population

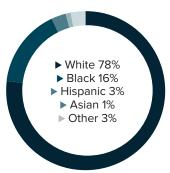
31,441



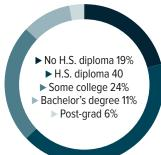
Number of households

11,726

Racial distribution



Education level



ECONOMY



Median household income

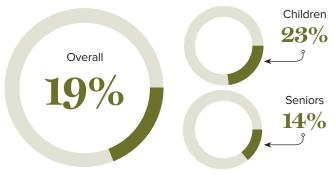
\$42,105



Median value of owner-occupied housing

\$114,000

Poverty rates



HIGHER EDUCATION



Number of students receiving TOPS

397

TOPS breakdown

Opportunity

153

Tech

53

Honors

74

Performance

117

Number of students receiving GO Grants *

131

SCHOOL BOARD ASSOCIATIONS:

JEFFERSON DAVIS PARISH SCHOOLS

FAMILY ECONOMIC SECURITY



WORKING FAMILY TAX CREDITS



Housholds receiving EITC*

3,150



State EITC impact

\$430,450



Tax filers receiving EITC

24%



Average state EITC

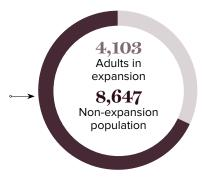
\$137

*The Earned Income Tax Credit (EITC) is a benefit for working people with low to moderate income. To qualify, you must meet certain requirements and file a tax return, even if you do not owe any tax or are not required to file.

MEDICAID

Total individuals receiving Medicaid

12,726



CASH ASSISTANCE

FITAP

KCSP

Households

11

16

Average amount per recipient

\$76

\$219

Total monthly distribution

\$2,367

\$6,457

 ${}^*\text{The Family Independence Temporary Assistance Program (FITAP) provides cash assistance to very low-income families with children who meet specific criteria.}$

*The Kinship Care Subsidy Program (KCSP) provides cash assistance to qualifying relatives who are caring for one or more children in the absence of the children's parents.

FOOD ASSISTANCE



SNAP recipients*

6,181



SNAP retailers

29



Households receiving SNAP

2,905



Monthly benefits redeemed at district retailers





Total monthly benefits

\$1,351,333

*The Supplemental Nutrition Assistance Program (SNAP, also called Food Stamps) provides food assistance benefits to people and families with low incomes.