BY THE NUMBERS



DEMOGRAPHICS



Population

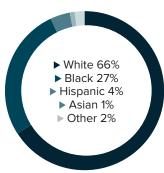
33,589



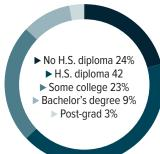
Number of households

12,172

Racial distribution



Education level



ECONOMY



Median household income

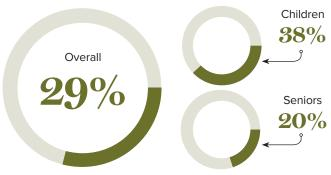
\$31,965



Median value of owner-occupied housing

\$96,600

Poverty rates



HIGHER EDUCATION



Number of students receiving TOPS

404

TOPS breakdown

Opportunity

179

Tech

29

Honors

65

Performance

131

Number of students receiving GO Grants °

117

SCHOOL BOARD ASSOCIATIONS:

EVANGELINE PARISH SCHOOL BOARD

FAMILY ECONOMIC SECURITY



WORKING FAMILY TAX CREDITS



Housholds receiving EITC*

3,790



State EITC impact

\$554,900



Tax filers receiving EITC

31%



Average state EITC

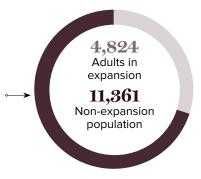
\$146

*The Earned Income Tax Credit (EITC) is a benefit for working people with low to moderate income. To qualify, you must meet certain requirements and file a tax return, even if you do not owe any tax or are not required to file.

MEDICAID

Total individuals receiving Medicaid

16,159



CASH ASSISTANCE

FITAP

KCSP

Households

27

26

Average amount per recipient

\$78

\$22]

Total monthly distribution

\$5,496

\$11,359

 ${}^*\text{The Family Independence Temporary Assistance Program (FITAP) provides cash assistance to very low-income families with children who meet specific criteria.}$

*The Kinship Care Subsidy Program (KCSP) provides cash assistance to qualifying relatives who are caring for one or more children in the absence of the children's parents.

FOOD ASSISTANCE



SNAP recipients*

9,063



Households receiving SNAP

4,507



Total monthly benefits

\$1,982,162



SNAP retailers

46



Monthly benefits redeemed at district retailers

\$1,554,191

*The Supplemental Nutrition Assistance Program (SNAP, also called Food Stamps) provides food assistance benefits to people and families with low incomes.