BY THE NUMBERS



DEMOGRAPHICS



Population

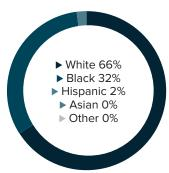
9,766



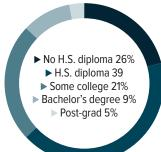
Number of households

3,364

Racial distribution



Education level



ECONOMY



Median household income

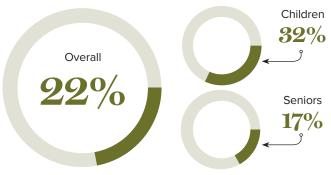
\$40,129



Median value of owner-occupied housing

\$89,000

Poverty rates



HIGHER EDUCATION



Number of students receiving TOPS

44

TOPS breakdown

Opportunity

21

Tech

10

Honors

4

Performance

9

Number of students receiving GO Grants °

26

SCHOOL BOARD ASSOCIATIONS:

CATAHOULA SCHOOLS

FAMILY ECONOMIC SECURITY



WORKING FAMILY TAX CREDITS



Housholds receiving EITC*

1,080



State EITC impact

\$150,350



Tax filers receiving EITC

32%



Average state EITC

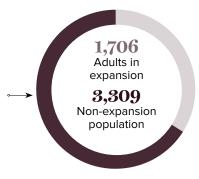
\$139

*The Earned Income Tax Credit (EITC) is a benefit for working people with low to moderate income. To qualify, you must meet certain requirements and file a tax return, even if you do not owe any tax or are not required to file.

MEDICAID

Total individuals receiving Medicaid

5,008



CASH ASSISTANCE

FITAP

KCSP

Households 5

Average amount per recipient \$95

Total monthly distribution \$727

distribution \$7

*The Family Independence Temporary Assistance Program (FITAP) provides cash assistance to very low-income families with children who meet specific criteria.

*The Kinship Care Subsidy Program (KCSP) provides cash assistance to qualifying relatives who are caring for one or more children in the absence of the children's parents.

FOOD ASSISTANCE



SNAP recipients*

2,661



SNAP retailers

14



Households receiving SNAP

1,246



Monthly benefits redeemed at district retailers





Total monthly benefits

\$541,843

*The Supplemental Nutrition Assistance Program (SNAP, also called Food Stamps) provides food assistance benefits to people and families with low incomes.