BY THE NUMBERS



DEMOGRAPHICS



Population

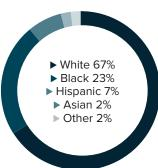
127,039



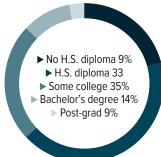
Number of households

49,735

Racial distribution



Education level



ECONOMY



Median household income

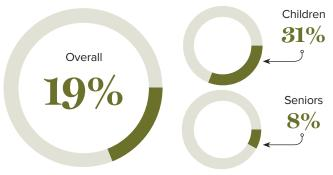
\$49,962



Median value of owner-occupied housing

\$172,500

Poverty rates



HIGHER EDUCATION



Number of students receiving TOPS

1528

TOPS breakdown

Opportunity

597

Tech

51

Honors

400

Performance

480

Number of students receiving GO Grants °

639

SCHOOL BOARD ASSOCIATIONS:

BOSSIER PARISH SCHOOLS

FAMILY ECONOMIC SECURITY



WORKING FAMILY TAX CREDITS



Housholds receiving EITC*

11,700



State EITC impact

\$1,611,600



Tax filers receiving EITC

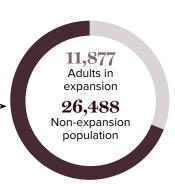


Average state EITC

*The Earned Income Tax Credit (EITC) is a benefit for working people with low to moderate income. To qualify, you must meet certain requirements and file a tax return, even if you do not owe any tax or are not required to file.

MEDICAID

Total individuals receiving Medicaid



CASH ASSISTANCE

FITAP

KCSP

Households

31

Average amount per recipient

Total monthly distribution

\$6,100 \$12,650

 * The Family Independence Temporary Assistance Program (FITAP) provides cash assistance to very low-income families with children who meet specific criteria.

*The Kinship Care Subsidy Program (KCSP) provides cash assistance to qualifying relatives who are caring for one or more children in the absence of the children's parents.

FOOD ASSISTANCE



SNAP recipients*

18,495



Households receiving SNAP



Total monthly benefits

3,947,990



SNAP retailers



Monthly benefits redeemed at district retailers

\$3,855,142

*The Supplemental Nutrition Assistance Program (SNAP, also called Food Stamps) provides food assistance benefits to people and families with low incomes